



GALAXY COLLECTION & STANDARD ANTIQUE MIRRORS




WHY US?

Our range of antique mirrors add depth and character, reflecting the beauty of its surroundings, as well as enhancing them. Developing the Galaxy Range over time has managed to propel our range of finishes as the go to supplier for architects & interior designers.


STANDARD COLLECTION

Our standard stock range comprising of 4 regular favourites to suit the needs of projects in various sectors. (pages 26-27)




ALL GALAXY COLLECTION MIRRORS CAN BE TOUGHENED.

GALAXY COLLECTION MAX SIZE WIDTH UP TO 3100MM HEIGHT UP TO 1200MM



SATIN MOON 2





SATIN MOON 3



MOON 2

GENEROUS DARK SPOTTING EVENLY SPREAD ACROSS THE MIRROR FACE.

FUMED

-

DARK SMOKEY EFFECT IN SILVER OR BRONZE ADDS DEPTH AND WARMTH TO ENHANCE ANY INTERIOR.


VINCENZO

A TRADITIONAL ANTIQUE FINISH WITH HINTS OF LIGHT BRONZE ON A SILVER BACKGROUND.




SATIN OLD PROCESS





SATIN JUPITER





SATIN NEPTUNE



VINCENZO


A TRADITIONAL ANTIQUE FINISH WITH HINTS OF LIGHT BRONZE ON A SILVER BACKGROUND.

MERCURY

SUBTLE SHADING AROUND THE OUTSIDE EDGES WITH A HINT OF FINE SHIMMERING PARTICLES.

NEPTUNE

PETROL BLUE DROPLETS WITH A SLIGHT RUST TINGE.



SATIN LAVA





SATIN ECLIPSE



LAVA SATIN

THIS COLOURFUL ANTIQUE IS SOFTENED WHEN APPLIED TO SATIN GLASS.

OLD PROCESS

HEAVY DARK TO LIGHT SPOTTING.

BRONZE VINCENZO

POPULAR FINISH WITH DARK BRONZE OVERTONES WHICH MAKE FOR A LUXURIOUS LOOK.



SAMPLES

Each sample is cut from a large section of glass, therefore will differ in appearance with the Lava, Caesar and Fumed Antique. The grid shown indicates how each sample can vary depending on where it has been cut from.



STANDARD COLLECTION

